

#### Unified Attack Surface Management

with an Attacker's and Defender's View



#### **Kunal Modasiya**

Vice President, Product Management Attack Surface Management, Web App & API Security Cloud & Container Security April 24 National Cyber Security Centre



#### **Vulnerability management**

This area provides advice, guidance and other resources aimed specifically at those with an interest in vulnerability management.



Understanding vulnerabilities

#### 2. Identify your assets

Understanding what systems and software you have on your technical estate, who is responsible for what, and which vulnerabilities are present.

#### Thinking behind this principle

Understanding what systems and software you have on your technical estate is fundamental to effective vulnerability management. It's just as important to understand who is responsible for each system or service you identify.

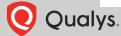
Once you have identified this, it's important to agree the tasks which the security and IT system maintainers carry out. This should include the cadence and nature for reporting on detected vulnerabilities, the time and effort system maintainers should allocate to correcting issues, and agreeing the appropriate priority of an IT incident, such as if a critical vulnerability is exploited in the wild.

#### **Asset discovery**

The NCSC has separate guidance for organisations about Asset management but your essential aim here is to identify and monitor the systems, services, cloud infrastructure, mobile devices, hardware and software in your estate. Each category may need a different approach and it's important to minimise gaps by not omitting a category, or conflating

#### National Cyber Security Centre

| Type of estate                              | Rollout  | Update completed within |
|---|--|-------------------------|
| Internet-facing services and software       | Install on test environment or backup first. Test and rollout (a phased rollout can be used if applicable).  | 5 days                  |
| Operating system and applications           | These updates should be applied automatically, as soon as an update is published.  Phased rollout, for example 10% of the estate updated per day.  Pause/rollback if issues encountered. | 7 days                  |
| Internal/air-gapped service<br>and software | Install on test environment or backup first. Test and rollout.   | 14 days                 |



### NCSC Guideline for Asset Management Program

- Asset Discovery should include on-prem, cloud infra, hardware, mobile devices, **Digital footprints, Internet-connected devices**
- 2 Map Assets, software, systems and vulnerabilities to the **owners and dept**
- Identify & Reduce the risk from **Obsolete** (EoL/EoS) & Extended-support Products
- Accurate and availability of information in CMDB supported by tools for collection
- Identify & Reduce the risk of Misconfig and make Remediations at scale easy
  - Qualys

#### 2. IDENTIFY YOUR ASSETS

| _ |  |  |
|---|--|--|
|   | Understanding what systems and software you have on your technical estate, who is responsible for what, and which vulnerabilities are present.   |  |
|   | Agree on the tasks which the security and IT system maintainers carry out. This should include the cadence and nature for reporting on detected vulnerabilities, the time and effort system maintainers should allocate to correcting issues, and agreeing the appropriate priority of an IT incident. |  |
|   | Asset Discovery  |  |
|   | identify and monitor the systems, services, cloud infrastructure, mobile devices, hardware and software in your estate.  |  |
|   | Asset discovery, and cataloguing and managing your estate as it changes over time, is a continual process. Automating these processes means you can focus on the results.  |  |
|   | Obsolete and Extended-Support Products   |  |
|   | The best remediation here is to migrate to a supported product before it reaches end of life. Where this isn't possible, you will need to manage the risks associated with obsolete products.  |  |
|   | The NCSC recommends that once a product is out of mainstream support you migrate to a supported version.   |  |
|   | Configuration Management   |  |
|   | The NCSC has device security guidance to help organisations choose and configure devices securely, and one of the most effective security controls are application allow lists.  |  |
|   | We recommend that you automate configuration audits, and that they provide coverage across your whole estate. Where possible, any new system should be deployed using infrastructure as code and configuration as code, to reduce the risks of misconfiguration and make remediation at scale easy.    |  |

# Qualys CyberSecurity Asset Management (CSAM) Can Help...

Align with NCSC Asset Management guideline & Turbocharge Risk-Based VM Program



#### **Step 0 of Measuring Risk**

#### Managing Your Internal and External Attack Surface Risk

#### Find and close asset visibility gaps

- √ Entire Attack Surface Coverage
- ✓ Most comprehensive asset discovery in the market



Discover over 30% more assets

#### **Turbocharge VM with business context**

- ✓ Improve Asset Coverage for the VM Program
- Drive accurate risk prioritization based on asset category, asset configuration and business context.



**5x effectiveness for ACS** 

#### **Internal assets**

**Agent, Scanner, Sensors** 









#### **External assets**

Open-source Tech & Qualys Internet scanner









#### **Cloud assets**

Monitor your Cloud environment









#### Assets from 3<sup>rd</sup> parties API-Based Connectors



servicenow



**vm**ware

#### IoT/OT and rogue assets

**Passive Network Sensing & CAPS** 











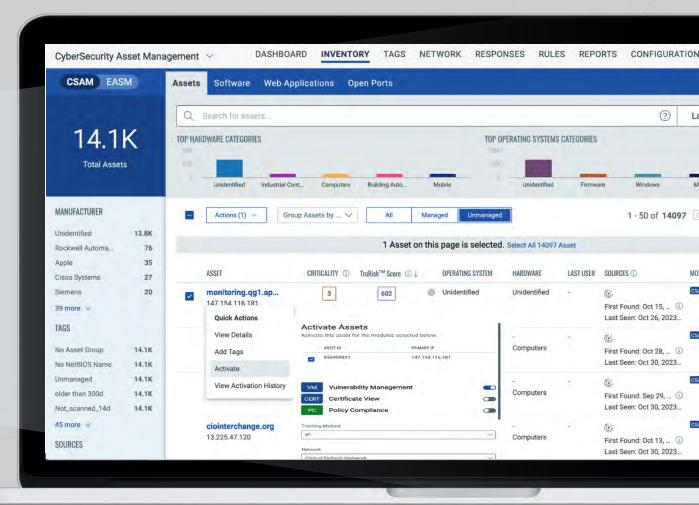
## External Attack Surface Discovery & Monitoring



#### **External Attack Surface Management (EASM)**

#### **Attackers' View – Outside-in perspective**

- Discover 'Previously Unknown' internetfacing assets
- 2 Monitor Cyber Risk for M&A Entities, 3<sup>rd</sup> party vendors, subsidiaries
- Identify & remediate security gaps and misconfiguration issues
- 4 Continuous monitoring Be alerted when unknown assets, domains, subdomains are found
- **Operationalize asset data** with One-click into VM, WAS, Patch, ITSM & SOC





#### Patent Pending EASM Discovery Technology

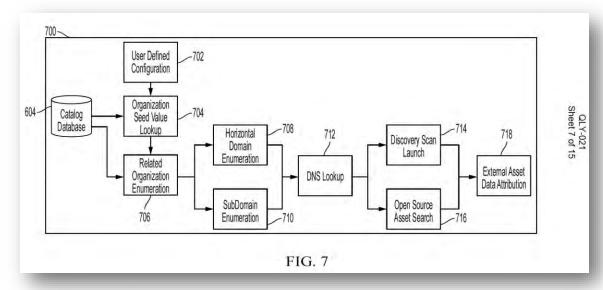
#### **United States Patent**

Patent Pending: 18385892



#### Title of Invention:

SYSTEM AND METHOD OF DISCOVERING EXTERNAL ATTACK SURFACE BASED ON IDENTIFICATION DATA



#### De-risk Your Business

#### **Summary**

- Helps discover 30-40% average unknown internetfacing assets with high fidelity and confidence scores.
- Identify Organizations internet-facing assets along with its Subsidiaries and M&A's with high accuracy.
- Reduce Noise created by typical EASM solutions that use sub-optimal vuln detection based on basic bannergrabbing techniques etc.

#### Open-source Technology & Qualys Internet scanner






















#### Internal Attack Surface Discovery & Monitoring



#### **Introducing Qualys Cloud Agent Passive Sensor**

#### For detecting 100% of devices' communication in the network

Continuously Monitor and Reduce Internal Attack Surface

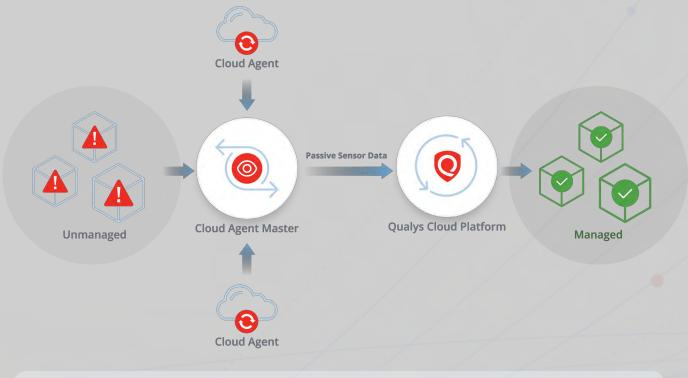
- Single, Lightweight, extensible, selfupdating & centrally managed Agent
  - Customizable Qualys Agent for various systems, filters data from public or home networks
- Get away from the limitation of network taps

Non-intrusive network reporting with autoelected Master Reporter per domain, showing managed/unmanaged assets in Qualys platform

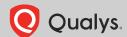
#### Passive sensing

Data will be sniffed passively in the subnet by listening to broadcasts and multicasts

 Collect rich asset metadata using ARP, DHCP, SSDP, NetBios, mDNS, CDP/LLDP, LLMNR, WSD and more.



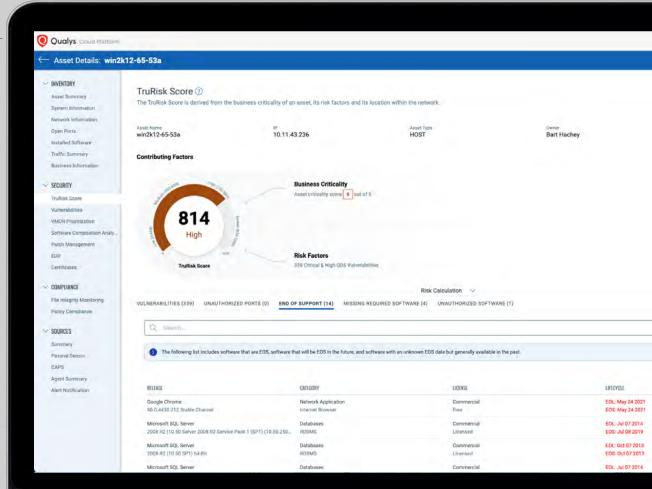
Identify Rogue Devices even in IOT environment without a massive investment in sensors and new systems



#### **CyberSecurity Asset Management - CSAM**

#### **Defenders' View - Inside-out Perspective**

- Cloud, On-prem, IoT/OT, Internet-facing
- 2 Third-party integrations for asset aggregation and intelligence
- Bi-Dir CMDB Sync for enriching inventory with business context
- 4 Cyber Risk Assessment of Inventory
  - Unauthorized Software, Ports
  - Find Security Agent Coverage
  - Manage EoL/EoS (Tech-Debt)
- Risk-based prioritization and remediation workflows with Qualys TruRisk

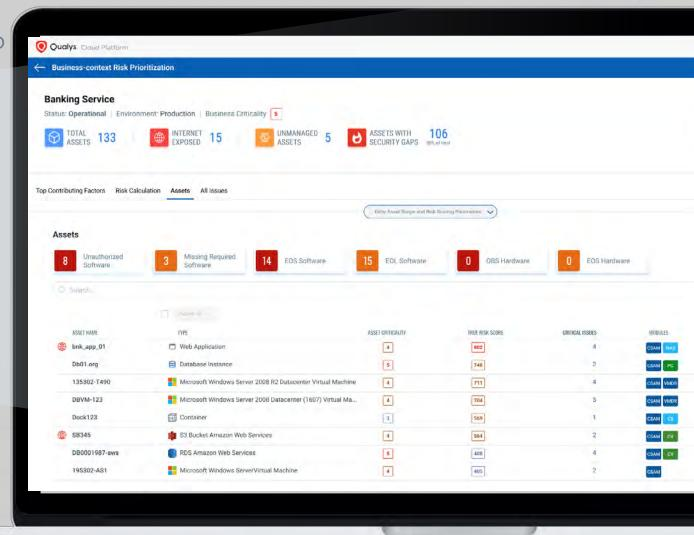




#### **Risk-Based Prioritization**

#### ... Must Include 3rd-Party (Non-Qualys) Environment

- Bring in missing 3rd party assets to Qualys for unified inventory and attack surface risk assessment and monitoring
- 2 Risk-Based prioritization with 3rd party business context
- 3 3rd Party Connectors for CMDB, AD, Webhook, and Security and IT tools
  - ServiceNow CMDB, BMC Helix, Active Directory, VMware, CrowdStrike, Zscaler, Splunk, Jira, etc.





#### **Bringing Together External + Internal Attack Surface**

Purpose-built for Cybersecurity and VM/Risk teams

**External Attack Surface Management** 

Attacker outside-in perspective.



Discover and continuously monitor outside-in digital footprint internet-facing assets



**Natively integrate with VMDR** (or other) for vuln analysis and prioritization



Continuously improve and implement attack surface management (ASM) strategies



**Internal Attack Surface Management** 

Defender inside-out

perspective

Discover Cloud, On-prem, Data center, IT, OT/IoT and **Rogue Assets** 



Security, compliance, and Risk-based prioritization



Orchestrate and Automate Workflow across IT and Security



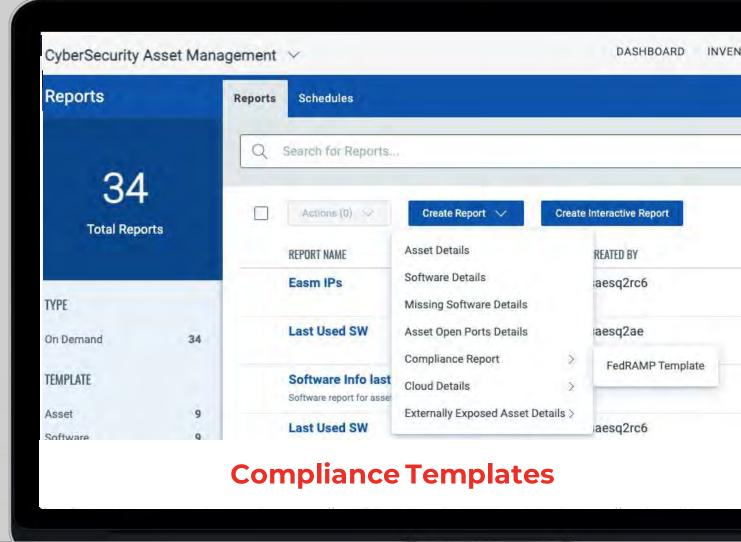




#### **Communicate Cyber Risk**

#### **To Drive Business Outcomes**

- Create a single source of truth
- Communicate cyber risk to all stakeholders in your organization
- Provide complete context for every stage of the workflow





#### **Eliminate Cyber Risk**

With a Continuous, Actionable Inventory



Discovery internal rogue and external unknown unmanaged assets and bring them to VM, WAS, PC Scan



Proactively find and plan upgrade the EoL/EoS Software and associated vulnerabilities



One-click Uninstall workflow for unauthorized, open source software



Accelerate the incident triage and response



#### **Turbocharge your Risk-Based VM Program**

**Monitor & Reduce Attack Surface** 

Accelerate Incident triage & remediation workflow

- Automate VMDR, WAS scans & Patch remediation workflow
- Bi-Dir Workflow with CMDB. SIEM, Datalake
  - Uninstall Software

Enable Risk-Based Prioritization, reporting & remediation

Orchestration & **Automation** 

**Discover & Monitor Entire Attack** 

Surface

CyberSecurity Asset Management + External **Attack Surface Management** 

Internal Known/Unknown assets

External Unknown assets

Multi-Cloud assets

3<sup>rd</sup> Party Integration

**Enrich with** 

**Business Context** 

Improve asset coverage Complement ServiceNow Discovery and SCCM tools

> Bring missing assets to CMDB & OLYS



- Boost your CMDB with high-fidelity data
  - Import Business Information and Criticality from 3rd-party sources

End of Life (EOL) / End of Service (EOS) Software

Unauthorized software

Missing agents and security tools

Unsanctioned ports

Expired SSL certs, ...

- Extend risk-based detection with Qualys TruRisk to Asset Management program
  - Quantify cyber risk over time





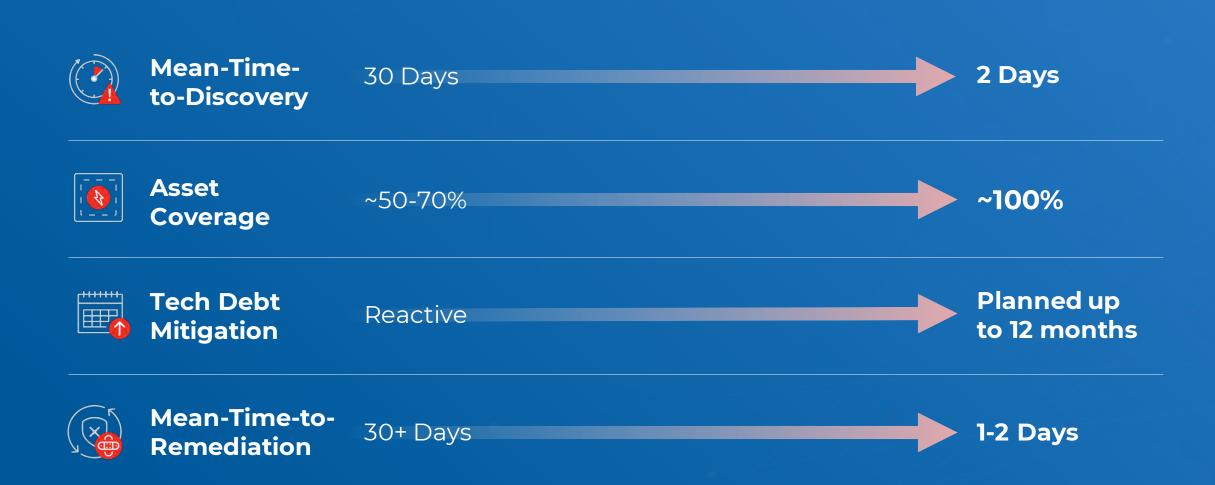


De-risk Your Business



#### **ROI: Delivering Business Outcomes**

Reduce the Attack Surface with a Unified Approach

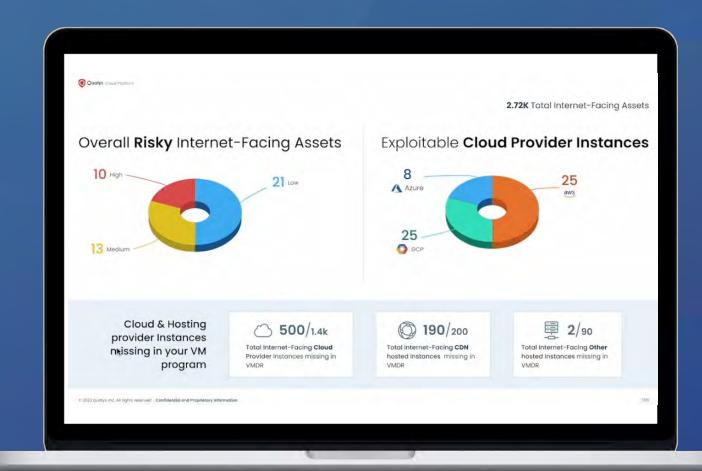


#### **External Attack Surface Report**

#### Get Yours Now

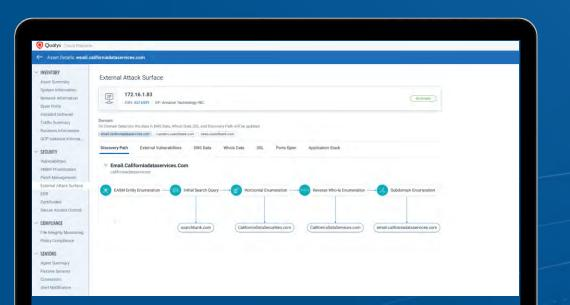
- Know your Risk on Internet-facing Assets
- View Your Attack Surface
- 3. Prioritize Your Risk Accordingly...







# CyberSecurity Asset Management (CSAM) 2.0 + EASM



Turn on CSAM + EASM for your Environment:

- 30-day trial
- Joint review after 10 days
- Go to: Mgmt
  - qualys.com/apps/cybersecurity-asset-management/



# Qualys<sub>®</sub>